

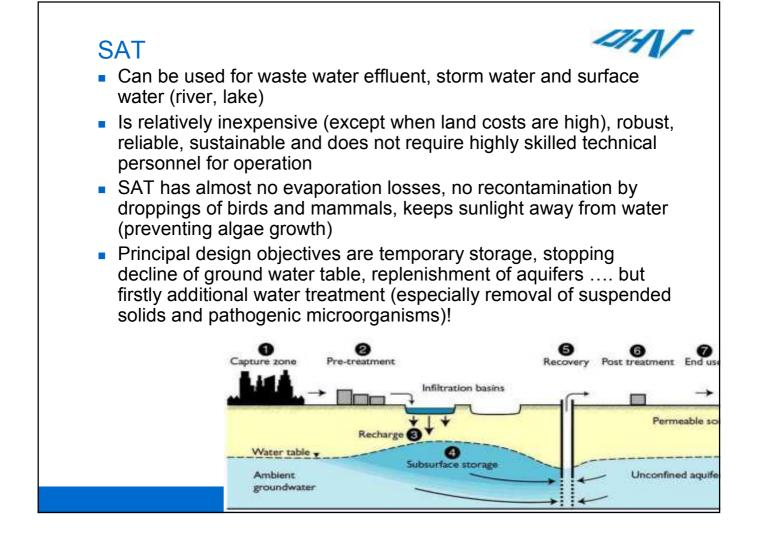
Advies- en ingenieursbureau



Natural treatment systems for waste water

Soil Aquifer Treatment (SAT) Design and operations

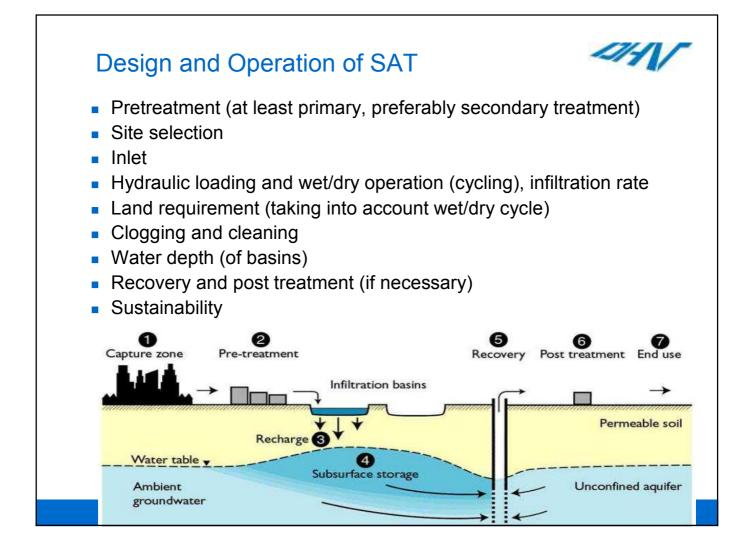
July 11, 2012 Jos Peters jos.peters@rhdhv.com

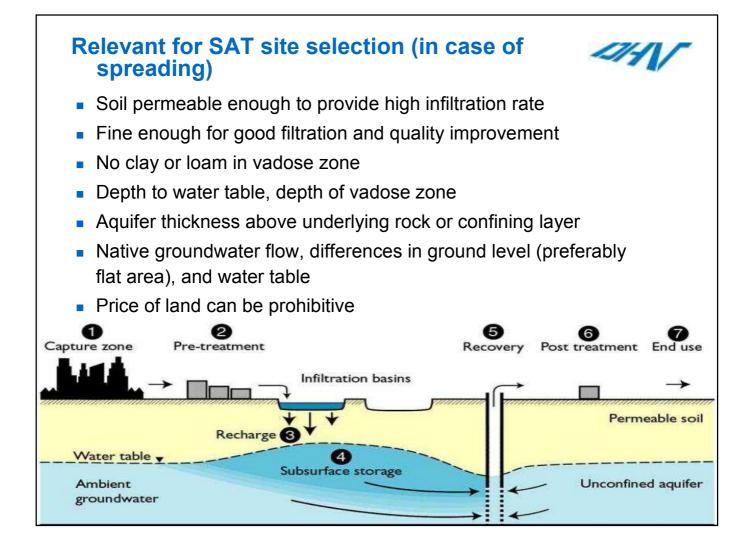


Comparison of the three typical SAT zones



Process parameter	Infiltration interface	Soil percolation in vadose zone	Transport in deeper groundwater
Treatment mechanisms	Filtration, biodegradation	Adsorption, biodegradation	Inactivation (microorganisms)
Transport	Saturated	Unsaturated	Saturated
Travel time	Minutes	Hours to days	Weeks to years
Travel distance	Centimeters to decimeters	Up to 20 or 30 m	Up to 100s of meters
Oxygen	Recharge water and air (cycling)	Unsaturated zone	Regional groundwater
Redox conditions	Aerobic	Mixed, aerobic to anoxic	Anoxic







Hydraulic loading and operation



- Basins are intermittently flooded to provide regular drying periods to restore infiltration rates, aeration of soil and treatment capacity
- Flooding/drying periods (depending on level of treatment) vary between 0.5day / 1 day and 2 weeks / 2 weeks
- Drying periods always longer than wetting
- Systems must have more than one basin so that some basins can be flooded when others are drying
- Average infiltration rates: 20 to 100 m/year (0.2 to 1 MCM/ha/year)
- Land requirement (taking cycling into account) 1 to 5 ha for 1 MCM/year
- Infiltration rate always decreases with time owing to clogging and the need for drying and regular cleaning
- Pilot testing is necessary

Clogging and cleaning



- Clogging is the main operational problem
- Due to physical (suspended solids, gas entrapment), chemical (precipitation) and biological (microbial growth) processes
- Suspended solids can be inorganic (silt, sands) or organic (algae, bacterial flocs, leaf litter)
- Some sort of pretreatment is needed
- Clogging increases if infiltration rate increases
- Periodic removal of sediments through scraping is necessary
- To avoid fine material penetrate too deeply into the infiltration surface, to avoid clogging of deeper parts of vadose zone, cover the bottom of basins with fine sands



Water depth

- Contrary to intuition, deep basins can produce lower infiltration rates than shallow ones
- Deep basins tend to compress clogging layers
- In deep basins it takes a long time for all water to infiltrate, drying takes a long time
- Shallow basins have the advantage that drying can start quickly after inflow has stopped
- Water depth preferably is less than 0.5 m
- Basins should be hydraulically independent so that each can be flooded, dried, cleaned individually



Recovery and post treatment

- 24
- Water is recovered with (series of) wells (vertical, horizontal) as groundwater
- To be determined: number of wells, their spacing, allowable drawdown in the well, travel time and distance from basins
- Post treatment (if any) is conventional ground water treatment: aeration and rapid sand filtration



SAT is sustainable



- If well designed, if pre-treatment is enough, if operation is adequat. Because ..
- Pathogens are inactivated and do decompose
- DOC & NOM do decay and are affected by biodegradation (a sustainable removal mechanism)
- Some compounds are hydrolyzed to other compuounds that serve as substrates for microorganisms
- Suspended solids are filtered and can be scraped of
- However, is adsorption is the dominant removal mechanism Metal removal in the subsoil is not sustainable because soils have limited adsorption capacities.



Further reading and acknowledgement

- Artificial Groundwater Recharge (L. Huisman and Th. N. Olsthoorn), Faculty of Civil Engineering, University Delft, 1989
- Artificial Recharge of Groundwater, Proceedings of International Symposium Helsinki, Finland (1996)
- Artificial Recharge of Groundwater, Proceedings of Third International Symposium on Artificial Recharge of Groundwater, Amsterdam (1998)
- Australian guidelines for water recycling: managing health and environmental risks, managed aquifer recharge (National Water Quality Strategy), 2009
- Sharma, Saroj K & Gary Amy, Chapter 15. Natural Treatment Systems.
 In: Drinking Water Treatment: Handbook of Water Supply. AWWA, Sixth edition, Mc Graw Hill Publications, USA